

SITARA-T1-A

Asymmetric IESNA Type I (short) beam designed for tilted poles. Suitable for Indian EESL specification.

TECHNICAL SPECIFICATIONS:

Dimensions 18+18 mm

Height 5.9 mm

Fastening glue, pin

Colour clear

Box size 400 x 300 x 300 mm

Box weight 8.4 kg

Quantity in Box 8000 pcs

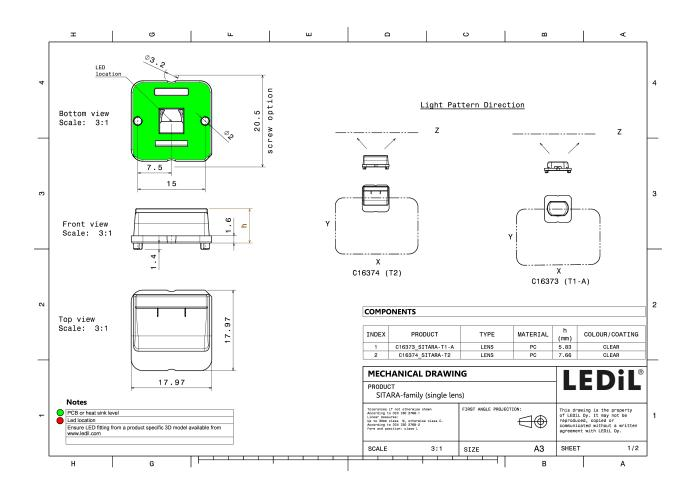
ROHS compliant yes 1



MATERIAL SPECIFICATIONS:

ComponentTypeMaterialColourSITARA-T1-ALensPCclear







PHOTOMETRIC DATA (SIMULATED):

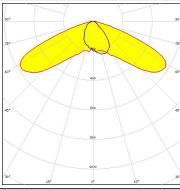
bridgelux

LED SMD 5050 FWHM Asymmetric

Efficiency 91 %

Peak intensity 0.580 cd/lm

Required components:



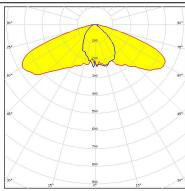
CREE 💠

LED MHB-A/B FWHM Asymmetric

Efficiency 91 %

Peak intensity 0.480 cd/lm

Required components:



CREE 🕏

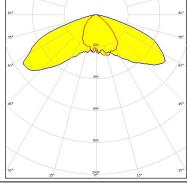
LED MHB-A/B FWHM Asymmetric

Efficiency 86 %

Peak intensity 0.000 cd/lm

Required components:

Undefined Manufacturer: Protective Plate, Glass





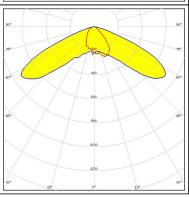
LED LUXEON 5050 FWHM Asymmetric

Efficiency 88 %

Peak intensity 0.000 cd/lm

Required components:

Undefined Manufacturer: Protective Plate, Glass





PHOTOMETRIC DATA (SIMULATED):

OSRAM Opto Semiconductors

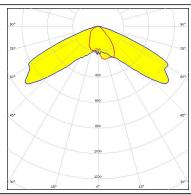
LED Duris S8 FWHM Asymmetric

Efficiency 88 %

Peak intensity 0.000 cd/lm

Required components:

Undefined Manufacturer: Protective Plate, Glass



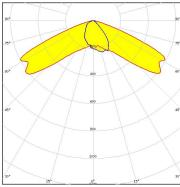
OSRAM Opto Semiconductors

LED Duris S8 FWHM Asymmetric

Efficiency 92 %

Peak intensity 0.620 cd/lm

Required components:



OSRAM Opto Semiconductors

Opto Semiconductor

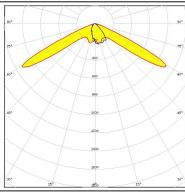
LED OSCONIQ P 3737 (2W version)

FWHM Asymmetric

Efficiency 91 %

Peak intensity 0.970 cd/lm

Required components:



OSRAM Opto Semiconductors

LED

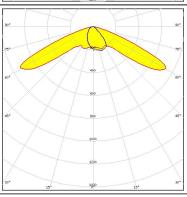
OSCONIQ P 3737 (3W version)

FWHM Asymmetric

Efficiency 92 %

Peak intensity 0.740 cd/lm

Required components:





GENERAL INFORMATION:

NOTE: The typical beam angle will be changed by different color, chip size and chip position tolerance. The typical total beam angle is the full angle measured where the luminous intensity is half of the peak value.

MATERIALS:

As part of our continuous research and improvement processes, and to ensure the best possible quality and availability of our products, LEDiL reserves the right to change material grades without notice.

PRODUCT DATA USER AGREEMENT AND DISCLAIMER:

The measured data in the provided downloadable LEDiL Product Datasheets and Mechanical 2D-Drawings is rounded and provided as reference for planning. LEDiL Oy's optical specifications have been verified by conducting performance testing of the products in accordance with the company's quality system. The reported data are averaged results of multiple measurements with typical variation. LEDiL Oy reserves the right to without prior notification make changes and improvements to its products.

LEDiL Oy assumes neither warranty, nor guarantee nor any other liability of any kind for the contents and correctness of the provided data. The provided data has been generated with highest diligence but the provided data may in reality not represent the complete possible variation range of all intrinsic parameters. Therefore, in certain cases a deviation from the provided data could occur.

LEDiL Oy reserves the right to undertake technical changes of its products without further notification which could lead to changes in the provided data. LEDiL Oy assumes no liability of any kind for the possible deviation from any provided data or any other damage resulting from the usage of the provided data.

The user agrees to this disclaimer and user agreement with the download or usage of the provided files.

LEDIL Oy

Joensuunkatu 13 FI-24240 SALO Finland

LEDiL Inc.

228 West Page Street Suite D Sycamore IL 60178 USA

Local sales and technical support

www.ledil.com/ where_to_buy

Shipping locations

Salo, Finland Hong Kong, China

Distribution Partners

www.ledil.com/ where_to_buy